

Quickie TS in Tilt & Recline

QUICKIE

Quickie® TS



features & benefits

- With the addition of the "new" short frame option and the growing frame option, a wide range of adjustable sizes are now available.
- The flared front end increases stability while providing additional clearance for the "new" Contracture Footrest System.
- To meet any positioning need. Along with 45° of tilt, there is an option for up to 60° of recline.
- The tilt limiting function lets you control the tilt range from 45° to 15° in 6° increments.



Quickie TS



Quickie TS and the New Contracture Footrest System Option**

- Contracture Footrest seat frame (hanger tubes removed)
- Flared front end base frame
- Width-, depth- and angle-adjustable hanger tubes
- Multi-directional angle-adjustable aluminum footrest plates

**See Quickie TS Order Form or Contracture Footrest Flyer/Order Form.



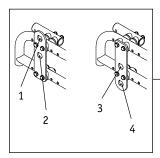
Seat Pan

This seat pan option allows the Quickie TS or Quickie T45 to be compatible with a variety of cushions.



Dual-Post Height-Adjustable, Flip-Back Armrests

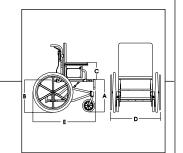
These flip-back padded armrests can be moved up or down with ease. All dual-post armrests are available with 10" desk- or 14" full-length pads.



Four-Position Axle Plate

See Rear Seat Height chart in Specifications

Front Seat Height (A) (with seat nan)

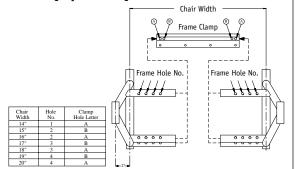


(Seat moved forward to foremost position and the 24" rear wheels moved to rearward most position)

Quickie TS

Weight 49 lbs. Weight Capacity: 250 lbs.

Tilt Limiting Adjustment Range



Chair Width Adjustment Range

ACTUAL MEASUREMENTS MAY VARY ACCORDING TO CHAIR CONFIGURATION AND ACCESSORIES. PLEASE CONSULT ORDER FORM FOR COMBINATIONS AND RESTRICTIONS. SPECIFICATIONS SUBJECT TO CHANGE WITHOUT NOTICE.

Specifications

Trone Seat Height (A) (With Seat pair)									
Caster Fork	5"	5"	5"	6" Poly/	6" Poly/	6" Poly/	8" Poly/	8" Poly/	8" Poly/
Mounting	LP Poly				Pneu	Pneu	Pneu	Pneu	Pneu
Hole	5 1/4" Frk	6" Fork	7" Fork	5 1/4" Frk	6" Fork	7" Fork	5 1/4" Frk	6" Fork	7" Fork
Тор	16"	16.75"	17.75"	16.25"	17"	18"	17.25"	18"	19"
Bottom	17"	17.75"	18.75"	17.25"	18"	19"	18.25"	19"	20"

Rear Seat Height (B) (with standard four-position axle plate)

Rear Hole Position	12" Pneu	16" Pneu	20" Pneu	22" FP Poly	22" Pneu	24" LP Poly	24" 24" 24" FP HPr Pneu & Poly Clnchr Kevlar
Position 1	N/A	15"	17.5"	18.75"	18.75"	19.25"	18.75"
Position 2	15.5"	17.5"	20"	21"	21"	18.25"	21"
Position 3	17.25"	19"	21.5"	22.5"	22.5"	19.25"	2.5"
Position 4	19.5"	21.25"	23.75"	25"	25"	18.25"	25"

Armrest H	eight (C)		Footrest Height (Not Noted in Diagram)			
Fixed Flip-Back	HtAdj. Flip-Back	Dual-Post HtAdj.	Adj. Lckng Flip-up	Swing-Away	ELR/ALR	Heavy-Duty/ Lift-Off
9.5"	10.25"-15.25"	9.5"-14.5"	6.5"-13"	14.75"-17.25"	15.75"-18.25"	15"-18.25"

*Measured From seat pan to top of armrest pad. Without cushion.

Overall Width (D) (With dual-post armrests) 19" 16" 17" 18" 20" Frame Width Mag Wheel With 23.5" Aluminum Handrims 22.5" 24.5" 25.5" 26.5" 27.5" 28.5" Spoke Wheel with Aluminum Handrims 23.5" 25.5" 24.5" 26.5" 27.5" 28.5" 29.5"

Overall Length (E) (With dual-post armrests)

Frame Depth/Back Post Location	Overall Length
Short: 14"-17"	36"
Reg: 16"-19"	38"
Long: 19"-22"	41"